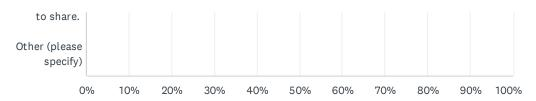
Q1 What is your position

Answered: 4 Skipped: 0

| Pre-K-2 Elementary | | | | | |
|-----------------------------|--|--|--|--|--|
| 3-6 Elementary | | | | | |
| ASD Virtual Elementary | | | | | |
| Elementary Specialist | | | | | |
| Elementary Special | | | | | |
| Elementary Instructiona | | | | | |
| Elementary Ignite | | | | | |
| Elementary Counselor | | | | | |
| Elementary Nurse | | | | | |
| 6-8 Mid Level Secondary | | | | | |
| 9-12 High School | | | | | |
| ASD Virtual Secondary | | | | | |
| Secondary Specialist | | | | | |
| Secondary Special | | | | | |
| Secondary Counselor | | | | | |
| Secondary Nurse | | | | | |
| Related Services | | | | | |
| Ed Center Teacher Expert | | | | | |
| I do not wish | | | | | |

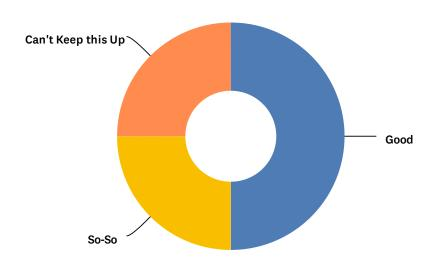
2023 End of the School Year Survey (From Your AEA Bargaining Team)



| ANSWER CHOICES | RESPONSES | |
|--------------------------------|-----------|---|
| Pre-K-2 Elementary | 0.00% | 0 |
| 3-6 Elementary | 0.00% | 0 |
| ASD Virtual Elementary | 0.00% | 0 |
| Elementary Specialist | 0.00% | 0 |
| Elementary Special Education | 0.00% | 0 |
| Elementary Instructional Coach | 0.00% | 0 |
| Elementary Ignite | 0.00% | 0 |
| Elementary Counselor | 0.00% | 0 |
| Elementary Nurse | 0.00% | 0 |
| 6-8 Mid Level Secondary | 0.00% | 0 |
| 9-12 High School | 0.00% | 0 |
| ASD Virtual Secondary | 100.00% | 4 |
| Secondary Specialist | 0.00% | 0 |
| Secondary Special Education | 0.00% | 0 |
| Secondary Counselor | 0.00% | 0 |
| Secondary Nurse | 0.00% | 0 |
| Related Services | 0.00% | 0 |
| Ed Center Teacher Expert | 0.00% | 0 |
| I do not wish to share. | 0.00% | 0 |
| Other (please specify) | 0.00% | 0 |
| TOTAL | | 4 |

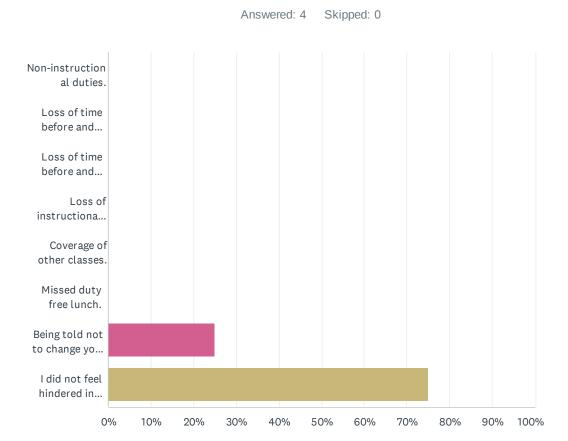
Q2 How did you feel about your workload this year?

Answered: 4 Skipped: 0



| ANSWER CHOICES | RESPONSES | |
|------------------------|-----------|---|
| Fantastic | 0.00% | 0 |
| Good | 50.00% | 2 |
| So-So | 25.00% | 1 |
| Overwhelmed | 0.00% | 0 |
| Can't Keep this Up | 25.00% | 1 |
| Other (please specify) | 0.00% | 0 |
| TOTAL | | 4 |

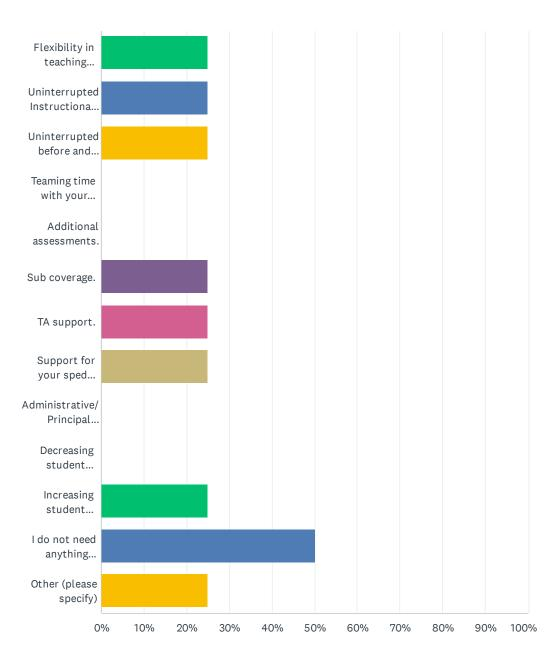
Q3 Were there tasks/directives that hindered the instruction of your students this past year? Listed are some frequent concerns shared with AEA. Did any of these apply to you?



| ANSWER CHOICES | RESPONSES |
|---|-----------|
| Non-instructional duties. | 0.00% |
| Loss of time before and after school to other duties as assigned. | 0.00% |
| Loss of time before and after school to meetings. | 0.00% |
| Loss of instructional planning time. | 0.00% |
| Coverage of other classes. | 0.00% |
| Missed duty free lunch. | 0.00% |
| Being told not to change your lessons to meet student needs. | 25.00% |
| I did not feel hindered in these ways. | 75.00% |
| Total Respondents: 4 | |

Q4 Would any of the items listed below help you better meet the needs of your students?






2023 End of the School Year Survey (From Your AEA Bargaining Team)

| ANSWER CHOICES | | RESPONSES | |
|--|--------|-----------|--|
| Flexibility in teaching students and meeting their individual needs. | 25.00% | 1 | |
| Uninterrupted Instructional Planning Time | 25.00% | 1 | |
| Uninterrupted before and after school prep time. (Less non-instructional duties) | 25.00% | 1 | |
| Teaming time with your colleagues. | 0.00% | 0 | |
| Additional assessments. | 0.00% | 0 | |
| Sub coverage. | 25.00% | 1 | |
| TA support. | 25.00% | 1 | |
| Support for your sped students. | 25.00% | 1 | |
| Administrative/Principal support. | 0.00% | 0 | |
| Decreasing student behaviors that negative impact the learning environment and student outcomes. | 0.00% | 0 | |
| Increasing student attendance. | 25.00% | 1 | |
| I do not need anything additional. | 50.00% | 2 | |
| Other (please specify) | 25.00% | 1 | |
| Total Respondents: 4 | | | |

Q5 PLCs at my school are productive professional development time.

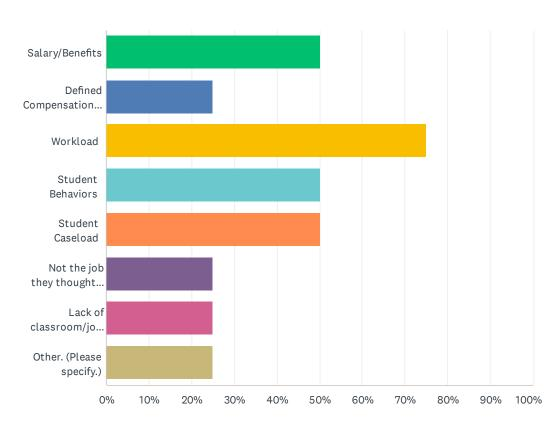
Answered: 3 Skipped: 1



| ANSWER CHOICES | RESPONSES | |
|----------------------|-----------|---|
| I strongly Agree. | 0.00% | 0 |
| I agree. | 0.00% | 0 |
| I am neutral | 100.00% | 3 |
| I disagree. | 0.00% | 0 |
| I strongly disagree. | 0.00% | 0 |
| TOTAL | | 3 |

Q6 On average, 200-300 educators leave ASD every year, but upwards of 400 of our colleagues are leaving this school year. Why do you think so many are leaving the Anchorage School District?





| ANSWER CHOICES | RESPONSES | |
|--|-----------|---|
| Salary/Benefits | 50.00% | 2 |
| Defined Compensation State Retirement | 25.00% | 1 |
| Workload | 75.00% | 3 |
| Student Behaviors | 50.00% | 2 |
| Student Caseload | 50.00% | 2 |
| Not the job they thought they signed up for. | 25.00% | 1 |
| Lack of classroom/job autonomy. | 25.00% | 1 |
| Other. (Please specify.) | 25.00% | 1 |
| Total Respondents: 4 | | |

Q7 What contract article(s) do you feel need better language to address a concern? (Be specific.)

Answered: 1 Skipped: 3

Q8 If you had the opportunity to have a one-on-one conversation with the AEA Bargaining Team, what would you share or ask for that would positively impact your job?

Answered: 2 Skipped: 2